

3Q 2012 Results Presentation

Disclaimer

This presentation may contain forward-looking statements that involve known and unknown risks, uncertainties, assumptions and other factors which may cause the actual results, performance or achievements of Ying Li or the Group, or industry results, to be materially different from any future results, performance or achievements expressed or implied by such forward-looking statements. Among the factors include but not limited to the Group's business and operating strategies, general industry and economic conditions, cost of capital and capital availability, competitive conditions, interest rate trends, availability of real estate properties, shift in customers demand, changes in operating expenses, environment risks, foreign exchange rates, government policies changes and the continued availability of financing in the amounts and the term necessary to support future business activities.

Ying Li expressly disclaims any obligation or undertaking to release publicly any updates or revisions to any forward-looking statement contained herein to reflect any changes in Ying Li's of the Group's expectations with regard thereto or any changes in events, conditions or circumstances on which any such statement is based, subject to compliance with all applicable laws and regulation and/or the rules of SGX-ST and/or any other regulatory or supervisory body.

Industry data, graphical representation and other information relating to the PRC, Chongqing and the property industry contained in this presentation have been compiled from various publicly available official and non-official sources generally believed to be reliable but not guaranteed. While Ying Li or the Group has taken reasonable steps to ensure that the information is extracted accurately and in its proper context, Ying Li or the Group advised no assurance as to the accuracy or completeness of such included information and should not be unduly relied upon.

This presentation may include pictures of artist's impressions on certain property projects and should not be perceive as the actual representative of the developed or to be developed properties.

The past performance of Ying Li is not necessarily indicative of the future performance of Ying Li.

Agenda

- 1. Financial Results
- 2. Sector / Industry Updates
- 3. Business Updates
- 4. Appendix



Financial Results





3Q 2012 – Consolidated Income Statement

	3Q 2012 (RMB'000)	3Q 2011 (RMB'000)	% CHANGE
Revenue	160,078	33,257	381.3%
Sales of Properties	136,813	22,082	519.6%
Rental Income	23,265	11,175	108.2%
Gross Profit	54,432	7,907	588.4%
Gross Profit Margin	34.0%	26.4%	+10.2pp
Other Income	649	505	28.5%
Selling Expenses	(13,201)	(4,912)	168.8%
Administrative Expenses	(18,085)	(12,222)	48.0%
Normal Recurring *	(10,150)	(12,222)	(14.0%)
Non-recurring	-	-	-
Share Based Payment expense	(7,575)	-	n.m.
Finance Costs	(5,101)	(3,785)	34.8%
Profit / (loss) Before tax	18,694	(12,507)	n.m.
Income Tax	(8,413)	1,941	n.m.
Net Profit / (loss) After tax	10,281	(10,566)	n.m.

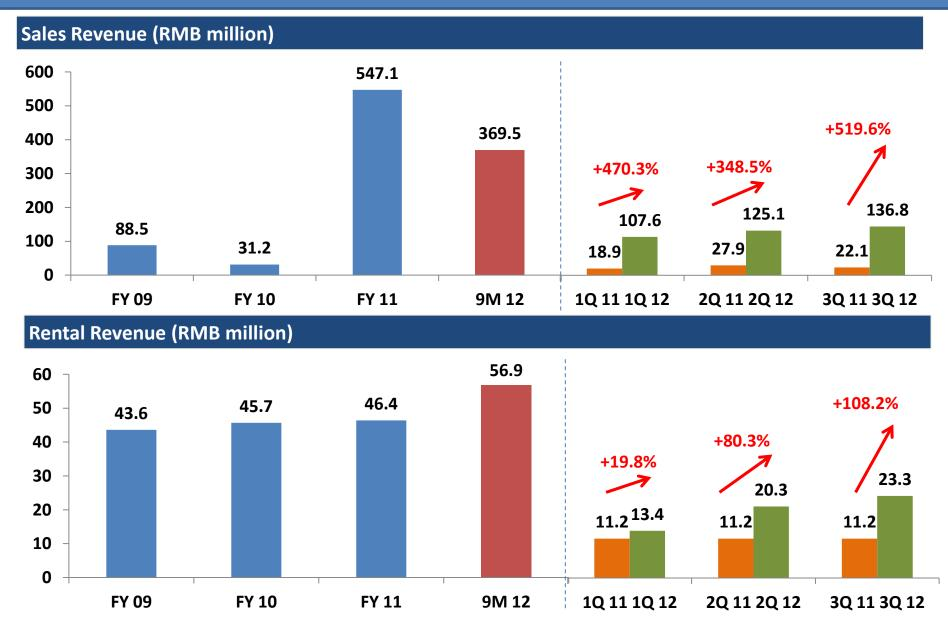
^{*} Normal recurring admin expenses continued to decline, from -3.2% in 1Q2012, to -10.5% in 2Q2012 and -14.0% in 3Q 2012

YTD 3Q 2012 – Consolidated Income Statement

	Jan - Sep 2012 (RMB'000)	Jan - Sep 2011 (RMB'000)	% CHANGE
Revenue	426,430	102,447	316.2%
Sales of Properties	369,492	66,838	436.8%
Rental Income	56,938	33,609	69.4%
Gross Profit	187,778	34,048	451.5%
Gross Profit Margin	44.0%	33.2%	+10.8pp
Other Income	10,086	5,007	101.4%
Selling Expenses	(31,205)	(12,156)	156.7%
Administrative Expenses	(62,636)	(52,214)	20.0%
Normal Recurring	(37,130)	(40,114)	(7.4%)
Non-recurring *	(11,818)	-	n.m.
Land Appreciation Tax	-	(12,100)	n.m.
Share Based Payment expense	(13,688)	-	n.m.
Finance Costs	(17,455)	(11,812)	47.8%
Profit / (loss) Before tax	86,568	(37,127)	n.m.
Income Tax	(31,971)	3,694	n.m.
Net Profit / (loss) After tax	54,597	(33,433)	n.m.

^{*} There was a non-recurring administrative expenses of RMB11.8 million in 1Q 2012, due to the demolition charge incurred at Sanyawan in anticipation of the change in allowable land usage.

Revenue Contribution



Note – Consolidated Income Statement

Sales of Properties

- 2009-2010 were the periods where IFC was under construction and no sales was recognised.
 Substantial portion of major projects prior to IFC, such as Future International mall was held for capital appreciation and recurring income, thus it had resulted in lower sales in earlier periods
- The sales recognition of IFC office only started from 4Q2011 onwards

RMB	3Q 2012	YTD 3Q 2012
IFC office sales	75,807,410	297,743,990
Non-IFC related sales	61,005,331	71,748,156
Total Sale of Properties	136,812,741	369,492,146

Gross Profit Margin

 As the majority of the projects completed earlier were revalued to market value, it has resulted in lower GP margin in the period when we sell these properties

	3Q 2012	YTD 3Q 2012
Reported Gross Profit Margin	34.0%	44.0%
Scenario analysis – GP margin if there were no prior revaluation on the earlier projects	41.2%	47.0%



3Q 2012 – Statement of Financial Position

(RMB'000)	30 Sep 12	31 Dec 11
Non Current Assets	2,542,060	2,582,663
Current Assets	3,930,552	3,352,162
Total Assets	6,472,612	5,934,825
Non Current Liabilities	1,383,218	1,319,478
Current Liabilities	2,193,037	1,738,343
Total Liabilities	3,576,255	3,057,821
Total Equity	2,896,357	2,877,004
Cash and Cash Equivalents	484,433	342,845
•	,	•
* Net Gearing Ratio	59.5%	55.4%
Total Debts to Total Asset	34.1%	32.6%



^{*} The increase in net gearing ratio was mainly due to the draw down of construction loans with SCB and OCBC for Ying Li International Plaza. As the delivery of Ying Li International Plaza project will be in phases from 2013-2014, none of the pre-sales and profit has been recognised.

Note – Statement of Financial Position (cont.)

Current liabilities

- The line item current liabilities includes obligations not repayable within the next 12 months and not repayable in cash
- Approximately 80% of current liabilities have obligation after 12 months from the balance sheet date
- These mainly include banks loans, pre-sales proceeds collected from Ying Li International Plaza, Land appreciation tax and rental deposit received.

Some of the current assets and bank commitments available

RMB (million)	As at 3Q 2012
Cash balance	484
Trade and other receivables	278
Undrawn loan commitments from banks	521

- The above excludes
 - the S\$100,000,000 secured finance committed from SCB and OCBC entered in 22
 Oct 2012
 - Potential new sales to be made over the period

Sector / Industry Updates

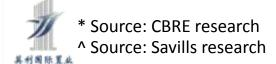




Chongqing's Property Landscape

Chongqing's Property Landscape for 3Q 2012

- Chongqing Grade A office market recorded steady rental appreciation and take-up growth during quarter^
- Yuzhong district Grade A office rental rate increased 3.2% q-o-q to RMB 107 per sq.m per month^
- Driven by the launch of a number of high-end projects, average prices for luxury apartments climbed 6.5% q-o-q to RMB12,900 per sq.m*
- Prime retail market average ground floor rental rate increased by 0.2% q-o-q to RMB 24.2 per sq.m per day as international retailers continue their market penetration into the Western China region*
- Average vacancy rate in Chongqing retail market edged down 0.6 of a percentage point to 4.0% with both new and existing brands continue their search for suitable retail space*



Business Updates





Business Updates – Ying Li IFC Office

Ying Li IFC Office

- Leasing activities continue to progress smoothly. Secured new international and domestic tenants such as:
 - > OCBC bank
 - > NYK Logistics
 - Guiyang Hongyi Real Estate Development Co., Ltd
 - Zhejiang Tairu Investment Management Co., Ltd
 - Chongqing Di Shangwen Communication Co., Ltd
 - Chongqing Fang Yun Advertising
 - Other existing tenants include DBS bank, Deloitte & Touche, Capitaland, CBRE, JCDecaux, Yum! Brands (KFC), Taikang Insurance and Chongqing Departmental store.









Business Updates – Ying Li IFC Mall

Ying Li IFC Retail Mall

- New tenants:
 - > illy Coffee, Italian gourmet coffee company
 - Powerland, leading Chinese producer of fashionable luggage and bags
 - We Grow, well-known Chinese retailer that focus on high quality kids apparel
 - A-Fontane, leading Hong Kong premium home beddings retailer

Ying Li IFC Retail Mall – Event and Promotions

• China Valentines Day (七夕情人节) Event





Business Updates – Ying Li IFC Mall (cont.)

Ying Li IFC Retail Mall – Event and Promotions

• Both Alec Su (苏有朋) and Crystal Liu Yifei (刘亦菲) made their appearances at Ying Li IFC's Poly Cinema to promote their new film "The Assassins" (铜雀台)





Ying Li IFC's 2012 Fashion Week








Business Updates – Ying Li International Plaza

Ying Li International Plaza Construction Progress





*Photos as at Nov 2012

Ying Li Int'l Plaza (as at 14 Nov 12)	Construction Progress	Total Floors
Block 1	24 th Floor	50
Block 2	27 th Floor	46
Block 3	26 th Floor	38
Block 4	Structure Completed	44
Block 5	Structure Completed	44



Business Updates – Ying Li International Plaza (cont.)



^{*} We have launched Phase 4.1 in Nov 2012

Business Updates – Ying Li International Plaza (cont.)

Launch of Ying Li International Plaza Phase 4 SOHO units






- Strong response from the launch of Ying Li International Plaza Phase 4 SOHO units on 30 Sep 2012, with more than 95% of the units sold on to date
- Phase 1, 2 and 3 launched units have achieved more than 95% pre-sales
- Completion of project will be in stages with full completion of the whole project expected to be in
 2014

Business Updates – Chongqing Financial Street Project

Chongqing Financial Street Project





- Ongoing earthwork progressing smoothly at Chongqing Financial Street Project
- Completion of project will be in stages from 2015 to 2016

Business Updates – San Ya Wan Phase 2

San Ya Wan Phase 2





- Covering an approximately. 89,700 sqm site area, earthwork at San Ya Wan Phase 2 has begun
 and is progressing smoothly
- We have started the project design phase and expect to complete the project in stages in 2014 to 2015



Thank You

For further information, please contact:

Mr. Liew Kah Khong

Head, Strategic Development & Investor Relations

Tel: (65) 6334 9059

Email: <u>liewkk@yingligj.com</u>

Mr. Ronald Ng

Manager, Investor Relations

Tel: (65) 6334 9056

Email: ronald.ngyz@yingligj.com





Please visit our website at www.yingligj.com for more information.

Appendix





Chongqing Economic indicators

Chongqing 3Q 2012 (Jan – Sep) Economic Indicators

Indicators	Unit	Value	Change y-o-y (%)
GDP	RMB billion	815.80	13.8
Industrial Output	RMB billion	962.14	18.5
Fixed Asset Investment	RMB billion	632.50	23.7
Foreign Direct Investment (FDI)	US\$ billion	6.02	42.0
Retail Sales	RMB billion	288.90	15.7
Urban Household Annual Disposable Income per capita	RMB	17,179.46	13.8
Consumer Price Index		102.90	2.90

Source: Chongqing Statistical Bureau

- Chongqing's 3Q 2012 GDP increased 13.8% y-o-y to RMB 815.80 billion, ranked as the fastest growing city in Western China and 2nd in China
- Chongqing's total import and export volume achieved US\$40.4billion in the first 3 quarter of 2012, up 120% year-on-year
- FDI into Chongqing's economy continue to grow, reaching USD 6.02 billion, an increase of 42.0% y-o-y

Chongqing's Investment Landscape

Chongqing's Investment Landscape

- Foxconn Technology Group plans to set up a touch screen LCD TV plant, first of its kind made in China, in Chongqing
 with an annual production of 3million TV sets and annual sales income of RMB 12billion
- China's first pilot area for shale gas production is being developed in Chongqing. Together with state-owned giant such
 as China National Petroleum Corp and China Petrochemical Corp, the area will produce up to 50,000 cubic meters of
 shale gas annually by 2015
- Samsung Group, in cooperation with Shandong Ruyi Group, will invest USD \$21.5million in Chongqing municipality to build a textile industrial park
- Italy's Vailog, a global logistics giant, will invest USD\$ 90 million into the establishment of a 170,000 sqm logistics operation base for international supply chain
- SK Group has broken ground for a plant in Chongqing. The new plant, with an initial capital of USD\$100 million, will have an annual capacity of 9,600 tons of cathode material, which can be used in producing 42 million lithium-ion batteries for laptop computers or 3.2million lithium-ion batteries for electric vehicles
- Otis Elevator Company, announced the opening of a new plant in Chongqing. The new facility, occupying 46,667 square meters, has an initial investment of over RMB100 million and the capacity to manufacture over 15,000 elevator units annually
- Goodman Group from Australia has invested USD\$ 75million to build a modern logistics park focusing on high-end electric commerce and financial logistics customers
- Honeywell, one of the Fortune 500, signed the MOU to co-establish the aviation highland and technical research & development center in Chongqing
- Pilatus Aircraft Co., Ltd., a world famous aircraft manufacturer and advanced manufacturer of single-engine turboprop from Switzerland, will build a complete production line to transfer its whole production line of PC-6 to Chongqing